EASY TOOL FOR EVALUATION OF BENEFITS OF COMBINING PV + HP/CC



Alexander Morgenstern,

Björn Nienborg

Fraunhofer Institute for Solar Energy Systems ISE

Chinese Solar Cooling Conference Shanghai, March 27th 2015

www.ise.fraunhofer.de

AGENDA

- What does the tool do?
- How does the tool work?
- Results

PV_{Therm}-PreCheck – based on MS Excel



PV_{Therm}-PreCheck – input profiles

Hourly weather and load profiles

- Heating
- Cooling
- DHW
- Electricity





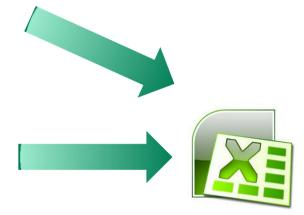
PV_{Therm}-PreCheck – input parameters

Hourly weather and load profiles

- Heating
- Cooling
- DHW
- Electricity

Components' properties & sizes

- Thermal storages
- Battery storage
- Efficiency curves of PV/HP/CC



PV_{Therm}-PreCheck – economics

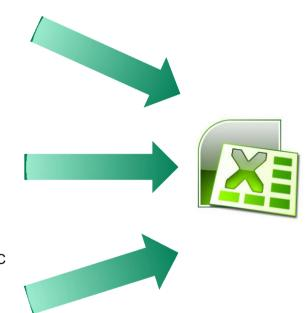
Hourly weather and load profiles

- Heating
- Cooling
- DHW
- electricity

Components' properties & sizes

- Thermal storages
- Battery storage
- Efficiency curves of PV/HP/CC

Cost functions



PV_{Therm}-PreCheck – outputs

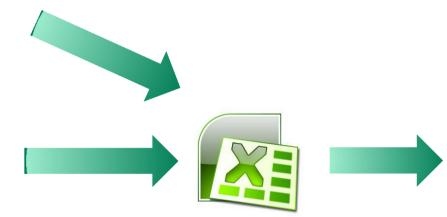
Hourly weather and load profiles

- Heating
- Cooling
- DHW
- electricity

Components' properties & sizes

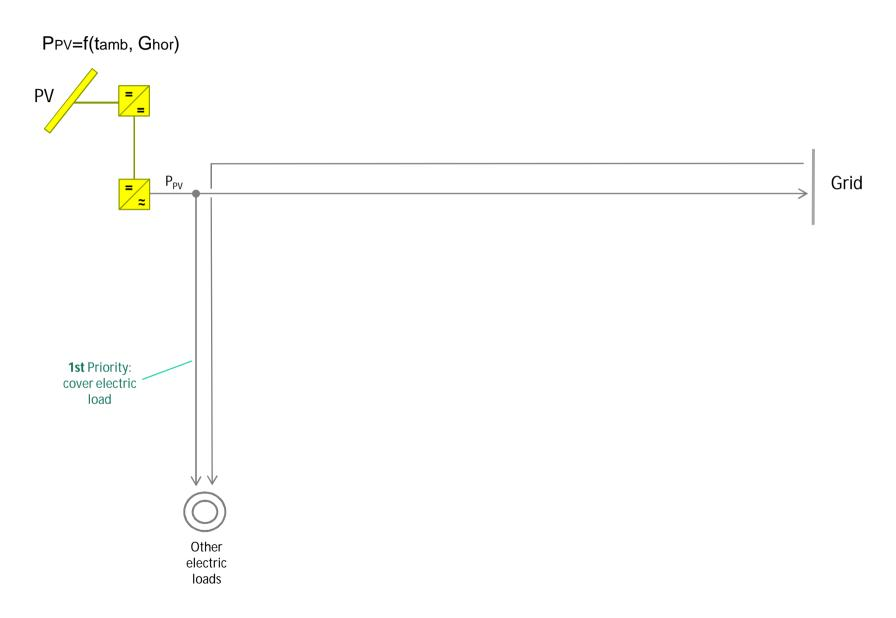
- Thermal storages
- Battery storage
- Efficiency curves of PV/HP/CC

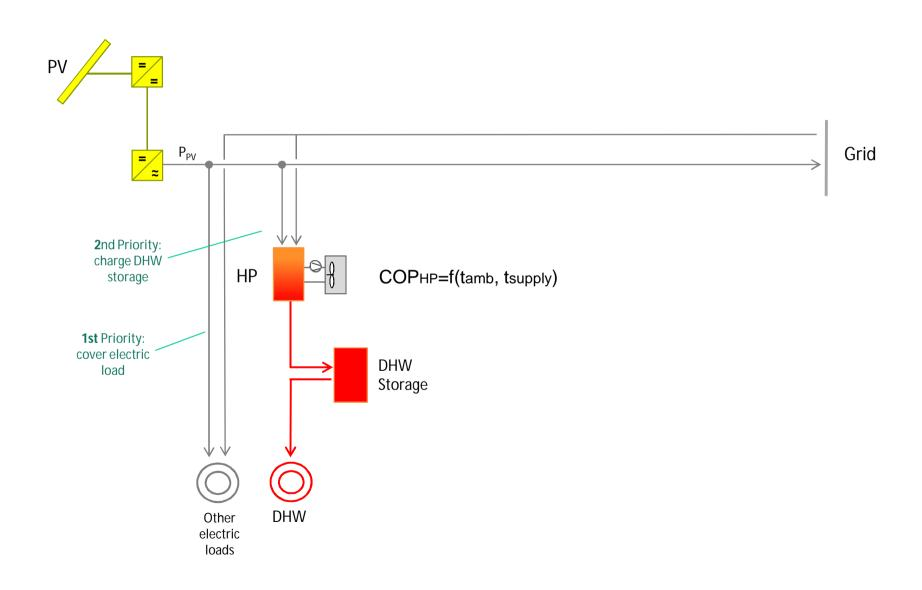
Cost functions

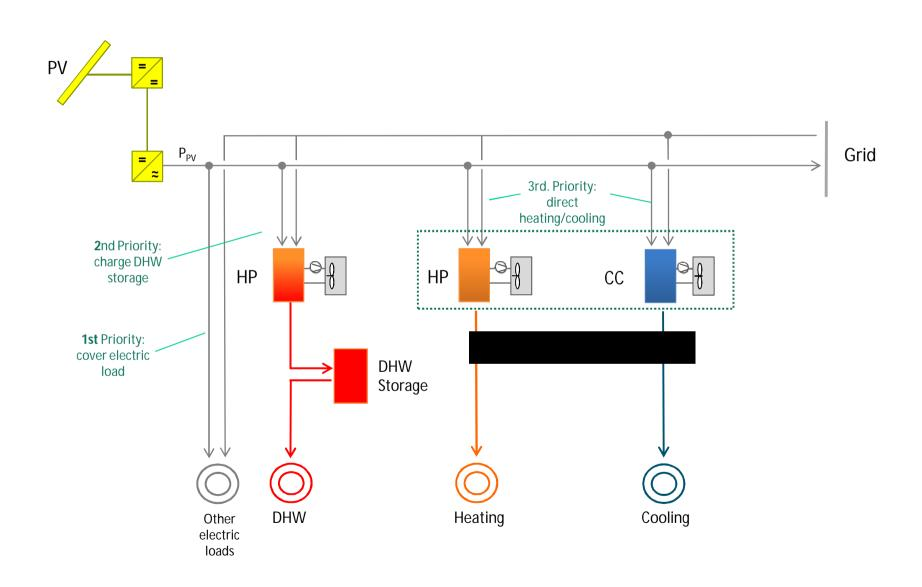


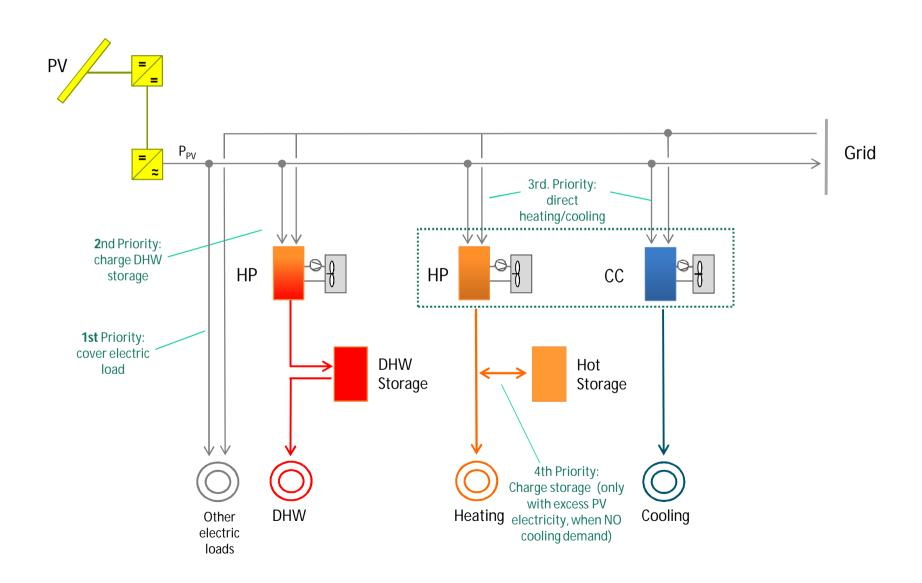
Energetic evaluation

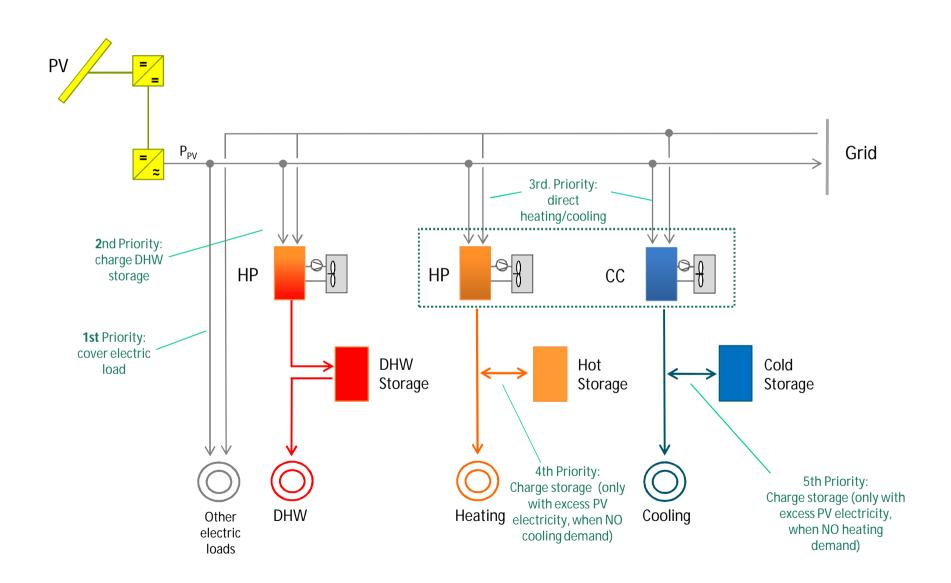
Economic evaluation

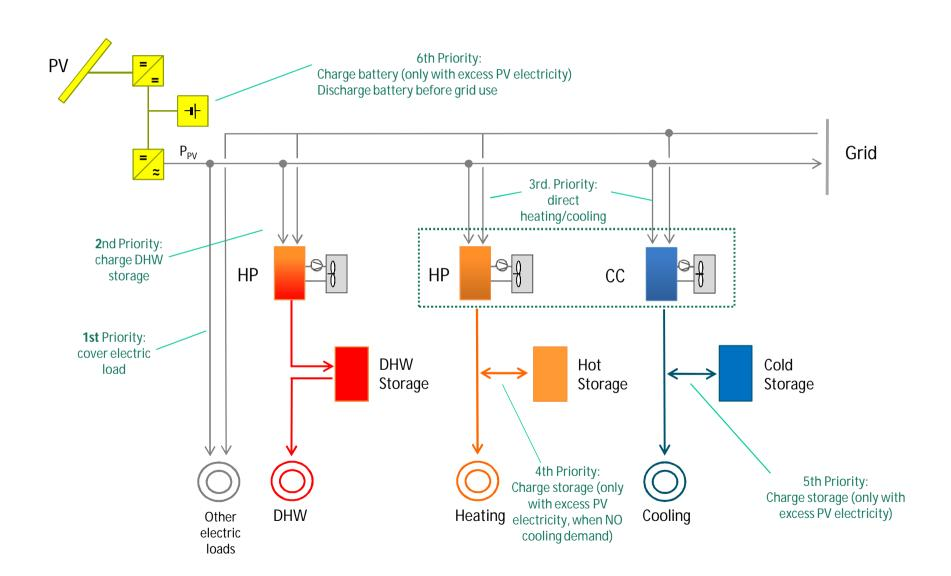


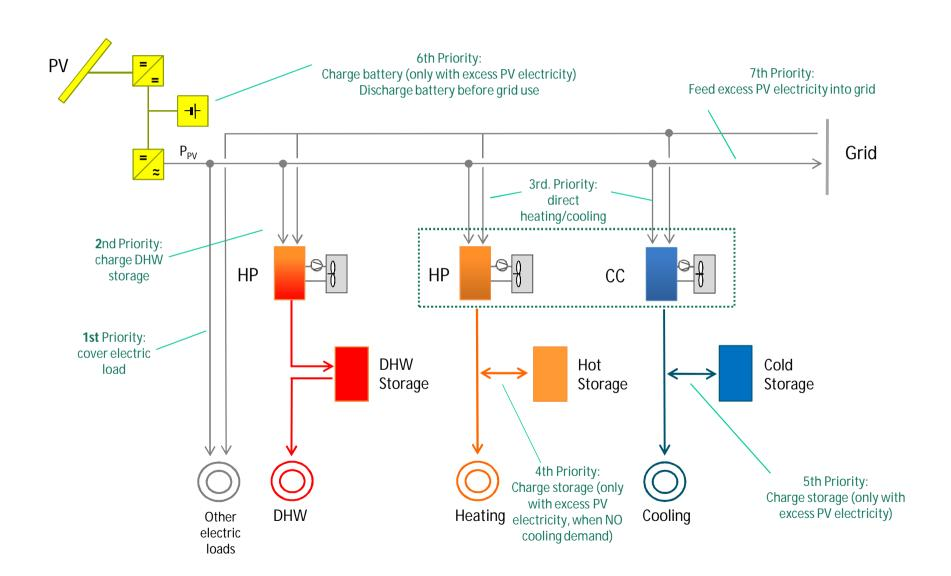










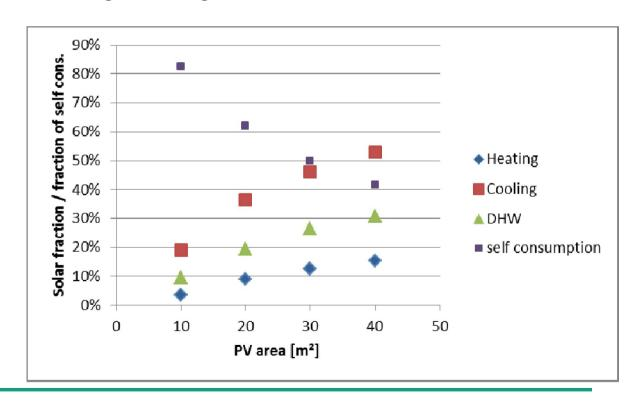


Examplary results

- Single family house (140m²) in Potsdam, Germany
- Load profiles
 - Measured electric loads (3700kWh)
 - Simulated thermal loads (2400kWh DHW, 7500kWh heating, 1000kWh cooling)
- Reversible, 0-100% controllable HP, additional DHW-HP
- 200I DHW storage
- Direct self consumption / heating / cooling

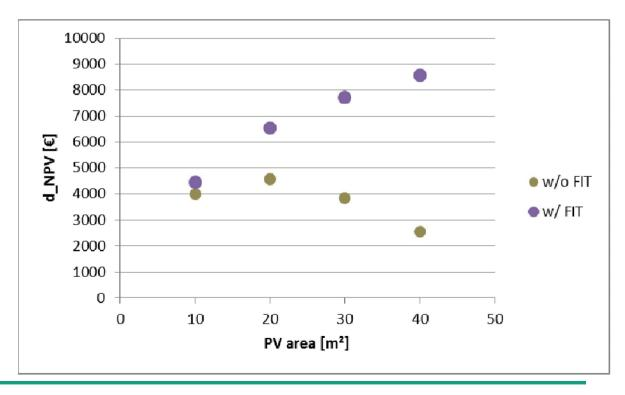
Results – SFH Germany: Solar fraction

- Single family house (140m²) in Potsdam, Germany
- Measured electric loads, simulated thermal loads
- Direct self consumption / heating / cooling
- 200l DHW storage

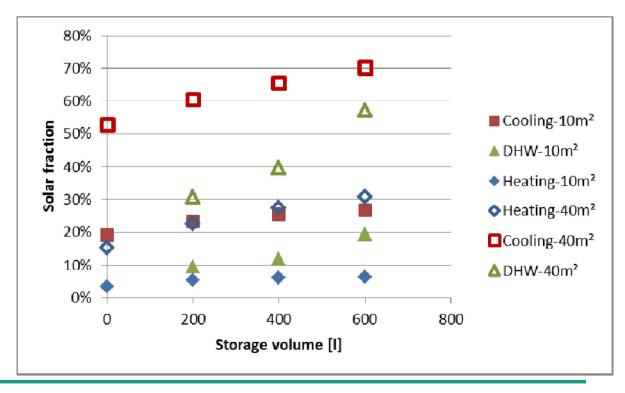


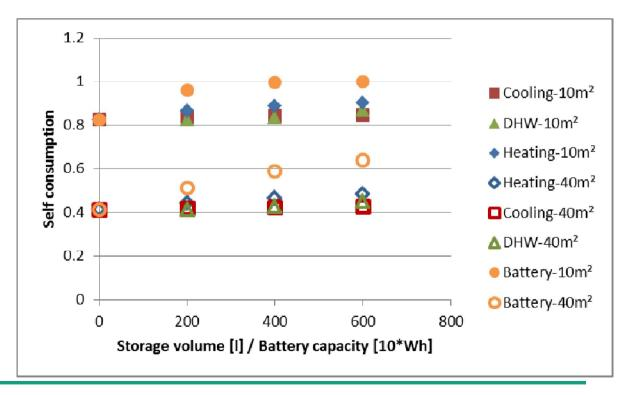
Results – SFH Germany

- d_NPV = NPV actual configuration NPV reference configuration
- Feed-in tariff 12ct/kWh
- Electricity cost 25ct/kWh

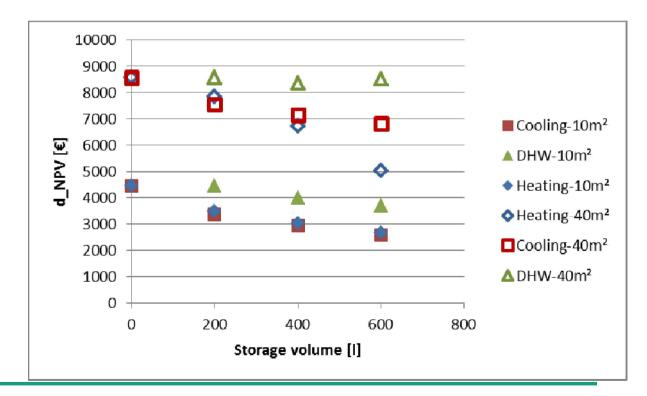


Only one storage size is varied at a time



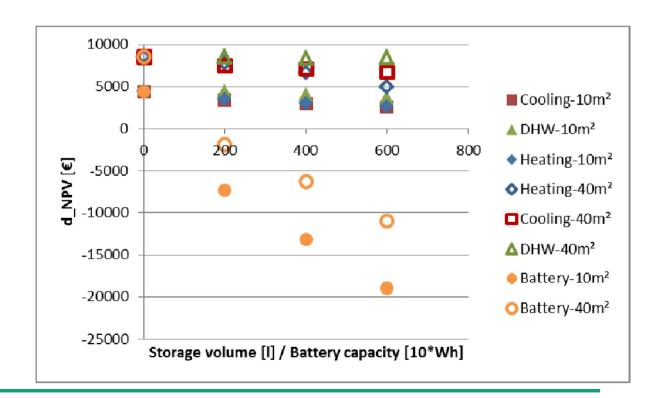


■ d_NPV = NPV actual configuration – NPV reference configuration



Calculated with 12 ct/kWh FIT

- d_NPV = NPV actual configuration NPV reference configuration
- Specific costs of installed battery storage 2...3k€/kWh



Calculated with 12 ct/kWh FIT

Conclusions

- Simple tool allows quick evaluation of different scenarios (incl. parameter variation)
- Optimum configuration dependent on various factors (loads, climate, costs, ...)
- In small applications energy storage is rarely profitable
 - Heating due to bad congruence of solar resource and demand
 - Cooling due to small dT in sensible storage
 - Battery due to high investment costs

Next steps:

- Refinement of models,
- Validation against transient simulation,
- Application to other sites
- **...**


Thank you for your attention!













Fraunhofer Institute for Solar Energy Systems ISE

Alexander.Morgenstern

www.ise.fraunhofer.de alexander.morgenstern@ise.fraunhofer.de